

3W isolated DC-DC converter Wide input and regulated single output



FEATURES

- Ultra compact DIP/SMD package
- Wide 2:1 input voltage range
- Operating ambient temperature range: -40 $^\circ \rm C$ to +85 $^\circ \rm C$
- I/O isolation test voltage: 1.5k VDC
- Short circuit protection (continuous)
- Industry standard pin-out
- EN62368 approved
- Meets UL62368 standards

WRB_ST/SD-3WR2 series of isolated 3W DC-DC converter products with a 2:1 input voltage range. The product has a ultra-compact DIP/SMD package, operating temperature of -40°C to +85°C and continuous short circuit protection. The ultra-small volume design makes the converters an ideal solution for communications, instrumentation and industrial electronics applications.

		Input Volto	ige (VDC)	Ou	tput	Ripple &	Full Load	Max.
Certification	Part No.	Nominal (Range)	Max.®	Voltage(VDC)	Current (mA) Max./Min.	Noise® (mVp-p) Typ./Max.	Efficiency (%) Min./Typ.	Capacitive Load(µF)
	WRB1203ST/SD-3WR2			3.3	758/38		73/75	2700
	WRB1205ST/SD-3WR2	-		5	600/30		77/79	2200
	WRB1212ST/SD-3WR2	12 (9-18)	20	12	250/13		80/82	680
	WRB1215ST/SD-3WR2	(710)		15	200/10		81/83	470
05	WRB1224ST/SD-3WR2	-		24	125/6	50/100	79/81	330
CE	WRB2403ST/SD-3WR2			3.3	758/38	50/100	72/74	2700
	WRB2405ST/SD-3WR2	-		5	600/30		79/81	2200
	WRB2412ST/SD-3WR2	24 (18-36)	40	12	250/13		81/83	680
	WRB2415ST/SD-3WR2			15	200/10		81/83	470
	WRB2424ST/SD-3WR2	1		24	125/6	1	81/83	330

Notes: ①Exceeding the maximum input voltage may cause permanent damage;

© Ripple & noise testing condition at nominal input voltage and 5%-100% load, the "tip and barrel" method is used for ripple and noise test, please refer to DC-DC Converter Application Notes for specific information.

Input Specifications					
Item	Operating Conditions	Min.	Тур.	Max.	Unit
	12VDC input voltage		314/30	338/50	
Input Current (full load/no-load)	24VDC input voltage		154/20	163/40	~^^
Deflected Disple Current	12VDC input voltage		40		mA
Reflected Ripple Current	24VDC input voltage		55		
Surge Voltage (lase may)	12VDC input voltage	-0.7		25	
Surge Voltage (1sec. max.)	24VDC input voltage	-0.7		50	VDC
	12VDC input voltage			9	VDC
Start-up Voltage	24VDC input voltage			18	
Input Filter			Capacito	ance filter	
Hot Plug			Unavo	ailable	

Output Specifications						
Item	Operating Condition	ns	Min.	Тур.	Max.	Unit
Voltage Accuracy	5%-100% load, input vo	oltage range		±l	±3	
		3.3VDC output		±5	±7	
No-load Output Voltage Accuracy	Input voltage range	Others		±1.5	±5	%
Linear Regulation	Input voltage variation load	n from low to high at full		±0.2	±0.5	

MORNSUN[®]

MORNSUN Guangzhou Science & Technology Co., Ltd.

MORNSUN Guangzhou Science & Technology Co., Ltd. reserves the copyright and right of final interpretation

DC/DC Converter WRB_ST/SD-3WR2 Series



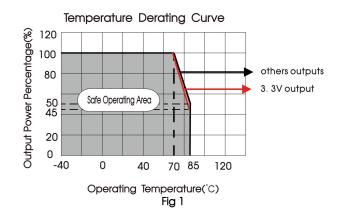
Load Regulation	5%-100% load	 ±0.5	±l	%
Transient Recovery Time	05% load top obgogo	 1	3	ms
Transient Response Deviation	25% load step change	 ±2.5	±5	%
Temperature Coefficient	Full load	 	±0.03	%/ ℃
Short-circuit Protection		Continuous,	self-recovery	

General Specifications					
Item	Operating Conditions	Min.	Тур.	Max.	Unit
Isolation	Input-output Electric Strength test for 1 minute with a leakage current of 1mA max.	1500			VDC
Insulation Resistance	Input-output insulation at 500VDC	1000			MΩ
Isolation Capacitance	Input-output capacitance at 100KHz/0.1V		100		pF
Operating Temperature	See Fig. 1	-40		+85	°C
Storage Temperature		-55		+125	
Pin Soldering Resistance Temperature	Soldering spot is 1.5mm away from case for 10 seconds			+300	Ĉ
Reflow Soldering Temperature			oerature ≤24 ℃. see also IP	-	
Storage Humidity	Non-condensing			95	%RH
Switching Frequency (PFM Mode)	Full load, nominal input voltage		300		KHz
MTBF	MIL-HDBK-217F@25℃	1000			K hours

Mechanical Specificatio	ns			
Case Material	Black flame-retardant and heat-resistant plastic			
Dimension	WRB_SD-3WR2	14.00 x 14.00 x 9.00 mm		
Dimension	WRB_ST-3WR2	15.00 x 14.00 x 9.10 mm		
Weight	2.2g(Тур.)			
Cooling Method	Free air convection			

Electrom	agnetic Compo	atibility (EMC)		
Emissions	CE	CISPR32/EN55032	CLASS B (see Fig. 3-2) for recommended circuit)	
ETTISSIOTIS	RE	CISPR32/EN55032	CLASS B (see Fig. 3- 2 for recommended circuit)	
	ESD	IEC/EN61000-4-2	Contact ±6KV	perf. Criteria B
	RS	IEC/EN61000-4-3	10V/m	perf. Criteria A
Immunity	EFT	IEC/EN61000-4-4	± 2 KV (see Fig. 3- $①$ for recommended circuit)	perf. Criteria B
	Surge	IEC/EN61000-4-5	line to line ±2KV (see Fig. 3- $\widehat{\mbox{\ 0}}$ for recommended circuit)	perf. Criteria B
	CS	IEC/EN61000-4-6	3 Vr.m.s	perf. Criteria A

Product Characteristic Curve



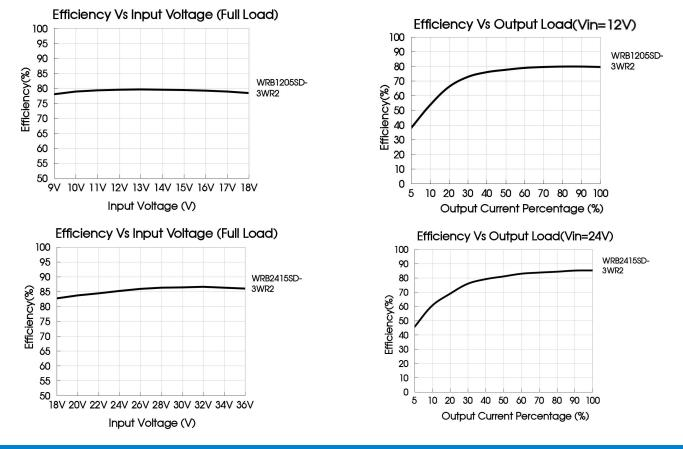
MORNSUN®

MORNSUN Guangzhou Science & Technology Co., Ltd.

2020.01.17-A/3 Page 2 of 5

MORNSUN Guangzhou Science & Technology Co., Ltd. reserves the copyright and right of final interpretation



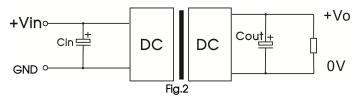


Design Reference

1. Recommended circuit

All the DC/DC converters of this series are tested before delivery using the recommended circuit shown in Fig. 2.

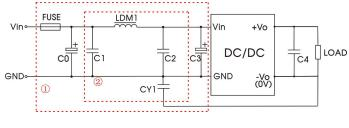
Input and/or output ripple can be further reduced by appropriately increasing the input & output capacitor values Cin and Cout, connecting a "Y" capacitor between input "GND" and output "OV", and/or by selecting capacitors with a low ESR (equivalent series resistance). Also make sure that the capacitance is not exceeding the max. capacitive load value of the product.



Parameter description:

Vin(VDC)	12	24
Cin	47uF/25V	47uF/50V
Vo(VDC)	3.3 <i>,</i> 5	12, 15, 24

2. EMC compliance circuit





Parameter description:

Part No.		Vir	n:12VI	DC			Vir	ר:24VI	DC	
Vo (VDC)	3.3	5	12	15	24	3.3	5	12	15	24
FUSE	slow b	olow,	choo	ose ac	cord	ing to	actu	al inp	ut cu	rrent
C0		100	0µF/2	5V			680)µF/50	VC	
C1	10µF	/50V	4	.7µF/{	50V	10µF	-/50V	′ 4	.7μF/{	50V
LDM1					15µ	μH				
C2					4.7µF	/50V				
C3					330µF	/50V				
CY1					InF/	2KV				
C4			F	Refer	to the	Cout	Fig.2			

Notes: For EMC tests we use Part 1 in Fig. 3 for immunity and part 2 for emissions test. Selecting based on needs.



MORNSUN Guangzhou Science & Technology Co., Ltd.

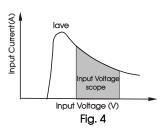
2020.01.17-A/3 Page 3 of 5



3. Input current

When the electricity is provided by the unstable power supply, please make sure that the range of the output voltage fluctuation and the ripple voltage of the power supply do not exceed the indicators of the modules. Input current of power supply should afford the flash startup current of this kind of DC/DC module(see Fig. 4).

Generally:Vin=12V series lave =600mA Vin=24V series lave =300mA



4. Output load requirements

When using, the minimum load of the module output should not be less than 5% of the nominal load. In order to meet the performance parameters of this datasheet, please connect a 5% dummy load in parallel at the output end, the dummy load is generally a resistor, please note that the resistor needs to be used in derating.

WRB_SD-3WR2 series

5. For additional information please refer to DC-DC converter application notes on www.mornsun-power.com

Dimensions and Recommended Layout

THIRD ANGLE PROJECTION Ø0.80 [Ø0.031]-**Top View** 70 Top View 6 5 9.00 Front View Note: Grid 2.54*2.54mm 3.10 Pin-Out -14.00 [0.551] Pin Function GND -7.62 [0.300] -Vin 4 0.30 [0.012] 5 +Vo 0.50 NC 6 7 0V + 5 7.62 [0.300] 14.00 [0.55 Bottom View Note: 0.100] 70 Unit: mm[inch] Pin diameter tolerances: ±0.10[±0.004] 2.54 General tolerances: ±0.50[±0.020]

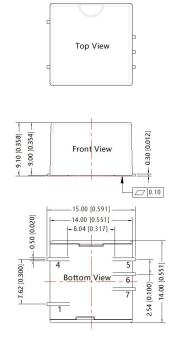


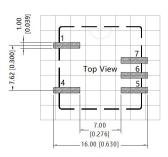
MORNSUN Guangzhou Science & Technology Co., Ltd.



WRB_ST-3WR2 series

THIRD ANGLE PROJECTION





Note: Grid 2.54*2.54mm

	Pin-Out				
Pin	Function				
1	GND				
4	Vin				
5	+Vo				
6	NC				
7	0V				

Note: Unit: mm[inch] Pin diameter tolerances: ±0.10[±0.004] General tolerances: ±0.50[±0.020]

Notes:

- 1. For additional information on Product Packaging please refer to <u>www.mornsun-power.com.</u> Packaging bag number: 58210095, Roll packaging bag number: 58210094;
- 2. Recommend to use module with more than 5% load, if not, the ripple of the product may exceeds the specification, but does not affect the reliability of the product;
- 3. The maximum capacitive load offered were tested at input voltage range and full load;
- 4. Unless otherwise specified, data in this datasheet should be tested under the conditions of Ta=25°C, humidity<75%RH with nominal input voltage and rated load;
- 5. All index testing methods in this datasheet are based on company corporate standards;
- 6. We can provide product customization service, please contact our technicians directly for specific information;
- 7. Products are related to laws and regulations: see "Features" and "EMC";
- 8. Our products shall be classified according to ISO14001 and related environmental laws and regulations, and shall be handled by qualified units.

MORNSUN Guangzhou Science & Technology Co., Ltd.

 Address: No. 5, Kehui St. 1, Kehui Development Center, Science Ave., Guangzhou Science City, Huangpu District, Guangzhou, P. R. China

 Tel:
 86-20-38601850

 Fax:
 86-20-38601272

 E-mail:
 info@mornsun.cn

 www.mornsun-power.com



2020.01.17-A/3 Page 5 of 5

MORNSUN Guangzhou Science & Technology Co., Ltd. reserves the copyright and right of final interpretation