

HD74LS241

Octal Buffers / Line Drivers / Line Receivers (non inverted three-state outputs)

REJ03D0460-0200 Rev.2.00 Feb.18.2005

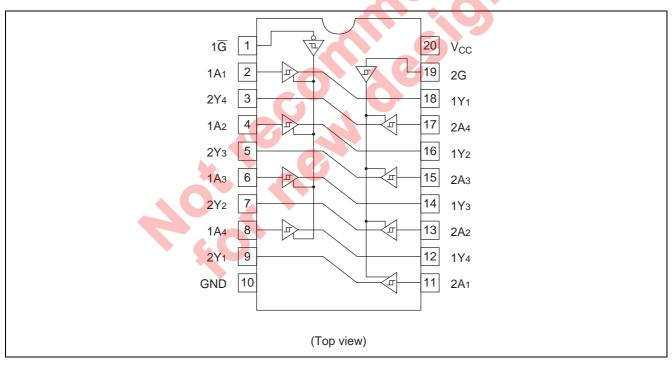
Features

• Ordering Information

Part Name	Package Type	Package Code (Previous Code)	Package Abbreviation	Taping Abbreviation (Quantity)	
HD74LS241P	DILP-20 pin	PRDP0020AC-B (DP-20NEV)	Р	_	
HD74LS241FPEL	SOP-20 pin (JEITA)	PRSP0020DD-B (FP-20DAV)	FP A	EL (2,000 pcs/reel)	

Note: Please consult the sales office for the above package availability.

Pin Arrangement

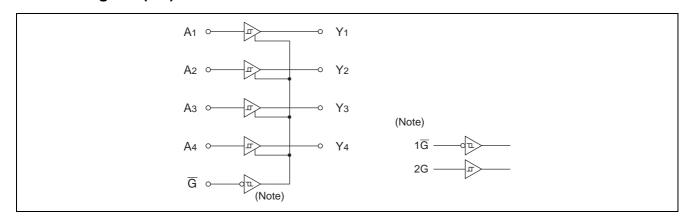


Function Table

	Output		
1 G	2G	Α	Y
Н	L	X	Z
L	Н	Н	Н
L	Н	L	L

Note: H; high level, L; low level, X; irrelevant, Z; off (high-impedance) state of a 3-state output

Block Diagram (1/2)



Absolute Maximum Ratings

Item	Symbol	Ratings	Unit	
Supply voltage	V _{CC}	7	V	
Input voltage	V _{IN}	7	V	
Power dissipation	P _T	400	mW	
Storage temperature	Tstg	-65 to +150	°C	

Note: Voltage value, unless otherwise noted, are with respect to network ground terminal.

Recommended Operating Conditions

Item	Symbol	Min	Тур	Max	Unit
Supply voltage	V_{CC}	4.75	5.00	5.25	V
Output current	I _{ОН}	_	P —	– 15	mA
Output current	l _{OL}	1	_	24	mA
Operating temperature	Topr	-20	25	75	°C

Electrical Characteristics

 $(Ta = -20 \text{ to } +75 \text{ }^{\circ}\text{C})$

Item		Symbol	min.	typ.*	max.	Unit	Condition	
Input voltage		V_{IH}	2.0	_	_	V		
Input voltage		V _{IL}	_	_	0.8	V		
Hysteresis		$V_T^+ - V_T^-$	0.2	0.4	_	V	V _{CC} = 4.75 V	
		V	2.4	1	_	V	$V_{IL} = 0.8 \text{ V}, I_{OH} = -3 \text{ mA}$ $V_{CC} = 4.7$	'5 V,
Output val	togo	V_{OH}	2.0	_	_	V	$V_{IL} = 0.5 \text{ V}, I_{OH} = -15 \text{ mA}$ $V_{IH} = 2 \text{ V}$	
Output vol	ıaye	V	_	_	0.4	V	$I_{OL} = 12 \text{ mA}$ $V_{CC} = 4.75 \text{ V}, V_{IH} =$	2 V,
		V_{OL}	_	_	0.5	V	$I_{OL} = 24 \text{ mA}$ $V_{IL} = 0.8 \text{ V}$	
Off state o	utout ourront	l _{ozh}	_	_	20	μΑ	$V_{O} = 2.7 \text{ V}$ $V_{CC} = 5.25 \text{ V}, V_{IH} =$	2 V,
OII-State 0	utput current	l _{OZL}	_	_	-20	μΑ	$V_0 = 0.4 \text{ V}$ $V_{1L} = 0.8 \text{ V}$	
		I _{IH}	_	_	20	μΑ	$V_{CC} = 5.25 \text{ V}, V_{I} = 2.7 \text{ V}$	
Input curre	ent	I _{IL}	_	_	-0.2	mA	$V_{CC} = 5.25 \text{ V}, V_I = 0.4 \text{ V}$	
		I _I	_	_	0.1	mA	V _{CC} = 5.25 V, V _I = 7 V	
Short-circu	iit output	los	-40	_	-225	mA	V _{CC} = 5.25 V	
	Outputs high		_	13	23		70	
Supply Current** Outputs low All outputs disabled		I _{CC}	_	27	46	mA	V _{CC} = 5.25 V	
			_	32	54		40)	
Input clamp voltage		V _{IK}		_	-1.5	V	$V_{CC} = 4.75 \text{ V}, I_{IN} = -18 \text{ mA}$	

Notes: $^*V_{CC} = 5 \text{ V}, \text{ Ta} = 25^{\circ}\text{C}$

Switching Characteristics

 $(V_{CC} = 5 \text{ V}, \text{ Ta} = 25^{\circ}\text{C})$

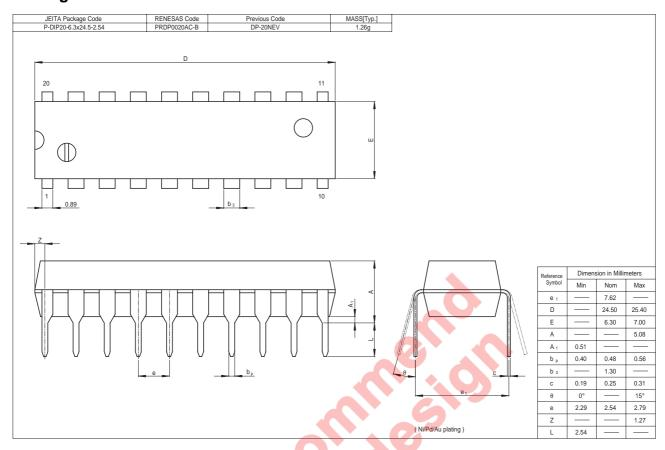
Item	Symbol	min.	typ.	max.	Unit	Condition	
Propagation delay time	t _{PLH}	_	12	18	ne	C - 45 pE D - 667 O	
Fropagation delay time	t _{PHL}		12	18	ns		
Output anabla tima	t _{ZL}	+	20	30	ns	$C_L = 45 \text{ pF}, R_L = 667 \Omega$	
Output enable time	t _{ZH}		15	23	ns		
Output disable time	t _{LZ}		15	25	ns	$C_L = 5 \text{ pF}, R_L = 667 \Omega$	
Output disable time	t _{HZ}		10	18	ns	$C_{L} = 5 \text{ pr}, K_{L} = 607 \text{ sz}$	

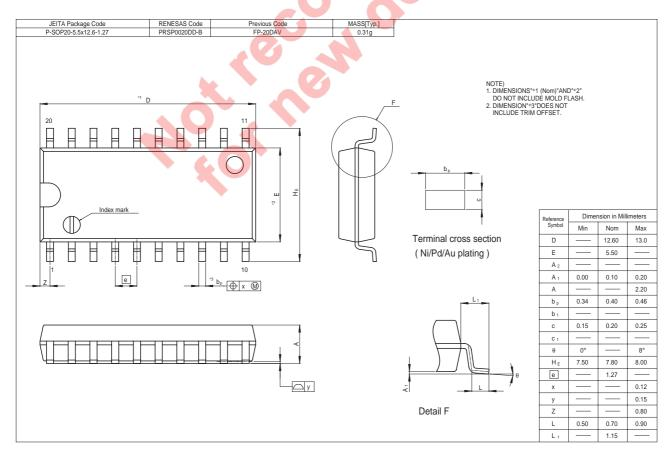
01,962

Note: Refer to Test Circuit and Waveform of the Common Item "TTL Common Matter (Document No.: REJ27D0005-0100)".

^{**} I_{CC} is measured with all outputs open.

Package Dimensions





Renesas Technology Corp. Sales Strategic Planning Div. Nippon Bldg., 2-6-2, Ohte-machi, Chiyoda-ku, Tokyo 100-0004, Japan

Keep safety first in your circuit designs!

1. Renesas Technology Corp. puts the maximum effort into making semiconductor products better and more reliable, but there is always the possibility that trouble may occur with them. Trouble with semiconductors may lead to personal injury, fire or property damage.

Remember to give due consideration to safety when making your circuit designs, with appropriate measures such as (i) placement of substitutive, auxiliary circuits, (ii) use of nonflammable material or (iii) prevention against any malfunction or mishap.

- (ii) use of nontrammaple material of (iii) prevention against any maintention or misnap.

 Notes regarding these materials are intended as a reference to assist our customers in the selection of the Renesas Technology Corp. product best suited to the customer's application; they do not convey any license under any intellectual property rights, or any other rights, belonging to Renesas Technology Corp. or a third party.

 Renesas Technology Corp. assumes no responsibility for any damage, or infringement of any third-party's rights, originating in the use of any product data, diagrams, charts, programs, algorithms, or circuit application examples contained in these materials.

 All information contained in these materials, including product data, diagrams, charts, programs and algorithms represents information on products at the time of publication of these materials, and are subject to change by Renesas Technology Corp. without notice due to product improvements or other reasons. It is therefore recommended that customers contact Renesas Technology Corp. or an authorized Renesas Technology Corp. product distributor for the latest product information before purchasing a product listed herein.

 The information described here may contain technical inaccuracies or typographical errors.

 Renesas Technology Corp. assumes no responsibility for any damage, liability, or other loss rising from these inaccuracies or errors.

 Please also pay attention to information published by Renesas Technology Corp. by various means, including the Renesas Technology Corp. Semiconductor home page (http://www.renesas.com).

 4. When using any or all of the information contained in these materials, including product data, diagrams, charts, programs, and algorithms, please be sure to evaluate all information as a total system before making a final decision on the applicability of the information and products. Renesas Technology Corp. assumes no responsibility for any damage, liability or other loss resulting from the information contained here
- use.

 6. The prior written approval of Renesas Technology Corp. is necessary to reprint or reproduce in whole or in part these materials.

 7. If these products or technologies are subject to the Japanese export control restrictions, they must be exported under a license from the Japanese government and cannot be imported into a country other than the approved destination.

 Any diversion or reexport contrary to the export control laws and regulations of Japan and/or the country of destination is prohibited.

 8. Please contact Renesas Technology Corp. for further details on these materials or the products contained therein.

RENESAS SALES OFFICES

http://www.renesas.com

Refer to "http://www.renesas.com/en/network" for the latest and detailed information.

Renesas Technology America, Inc. 450 Holger Way, San Jose, CA 95134-1368, U.S.A Tel: <1> (408) 382-7500, Fax: <1> (408) 382-7501

Renesas Technology Europe Limited
Dukes Meadow, Millboard Road, Bourne End, Buckinghamshire, SL8 5FH, U.K. Tel: <44> (1628) 585-100, Fax: <44> (1628) 585-900

Renesas Technology Hong Kong Ltd.
7th Floor, North Tower, World Finance Centre, Harbour City, 1 Canton Road, Tsimshatsui, Kowloon, Hong Kong Tel: <852> 2265-6688, Fax: <852> 2730-6071

Renesas Technology Taiwan Co., Ltd. 10th Floor, No.99, Fushing North Road, Taipei, Taiwan Tel: <886> (2) 2715-2888, Fax: <886> (2) 2713-2999

Renesas Technology (Shanghai) Co., Ltd. Unit2607 Ruijing Building, No.205 Maoming Road (S), Shanghai 200020, China Tel: <86> (21) 6472-1001, Fax: <86> (21) 6415-2952

Renesas Technology Singapore Pte. Ltd.
1 Harbour Front Avenue, #06-10, Keppel Bay Tower, Singapore 098632 Tel: <65> 6213-0200, Fax: <65> 6278-8001